

### HOW TO VOTE DURING THE AGM



During the meeting you will be advised that we are about to start the voting process.

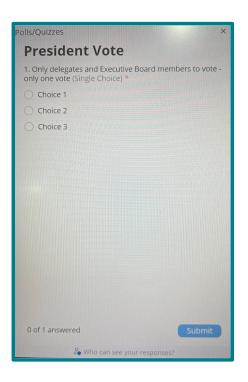
#### Please note:

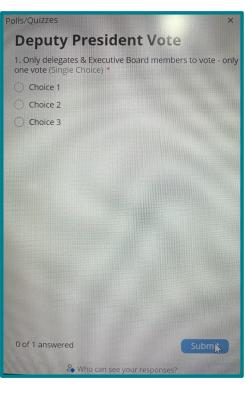
Only registered delegates and Executive Board members are able to vote

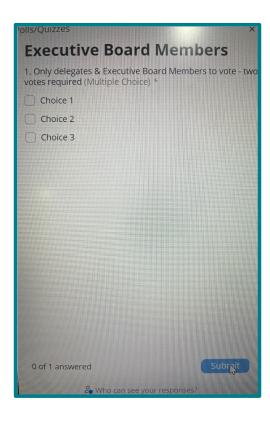
Only one vote per country and Executive Board member is allowed.

Total of 24 votes (if all attend)

### VOTING PROCESS





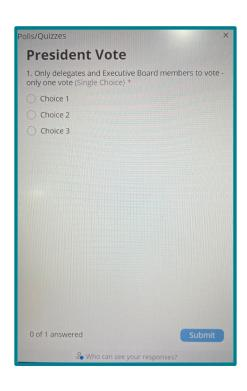


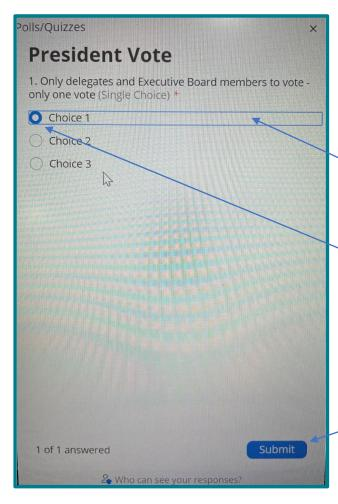
When voting is started – you will see the boxes as on the left appear on your screen

Everyone will see these boxes – but remember only those who are registered delegates or Executive Board members can vote

When the real vote takes place – there will be names in place of Choice 1, 2, 3

### VOTING PROCESS





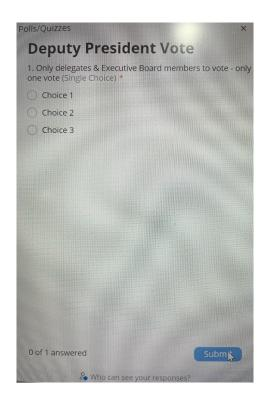
#### First vote will be for the President

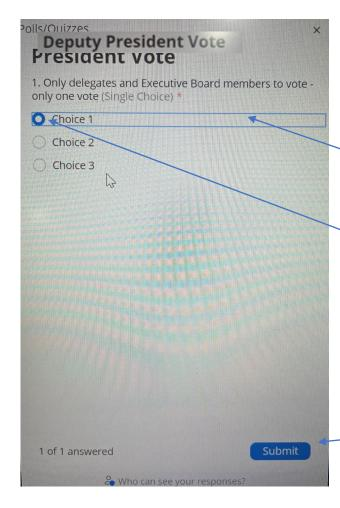
Only choose one candidate

Click on the box for the candidate and then click on submit

Once you click submit the box will disappear

## VOTE 1 - PRESIDENT





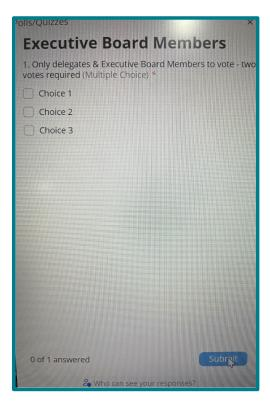
Second vote will be for the Deputy President

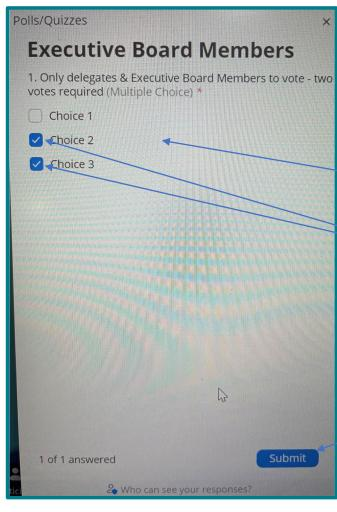
Only choose one candidate

Click on the box for the candidate and then click on submit

Once you click submit the box will disappear

## VOTE 2 – DEPUTY PRESIDENT





Third vote will be for Executive Board Members – you need to select two

Choose two candidates

Click on the box for the 2 candidates and then click on submit

Once you click submit the box will disappear

### VOTE 3 – EXECUTIVE BOARD



Results will be checked by the Independent Scrutineers after each vote and advised to the Annual General Meeting before the next vote commences.

# RESULTS





BadmintonOceania.org